Rinnai_®



SE Infrared Patio Heater

Stainless Steel Overhead Radiant Heater

Keep your outdoor restaurant patio open all year long!

If your outdoor restaurant patio isn't already heated then you are leaving money on the table by relying on warm weather to keep your patio open.

Thanks to the affordability and performance of the Rinnai SE Infrared Patio Heater, you can keep your patio open during colder temperatures by providing comfortable, radiant heat that creates the perfect patio ambiance for your customers.

Features

- Made with 316 Marine Grade stainless steel to prevent rusting available in black powder coat or natural stainless
- Black powder coat or natural stainless faceplate assembly to enhance the aesthetics of your patio
- Overhead mounting leaves more space for seating and keeps aisles clear
- Built-in gas lines eliminate portable propane tanks, making the patio more efficient on your gas bill and safer for customers
- High altitude approved up to 6,800 ft (2,072 m)

Rinnai's Application Engineering Center of Excellence is there to consult with you and provide the best total solution for your next project. Call them at **1-800-621-9419** or email at **engineering@rinnai.us.**



Available in a 2-Stage Model

The all new SE Infrared Patio Heater RSE2S50 provides dual heat settings for controlled comfort.

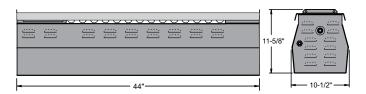
Optional Accessories

- · Patio Remote Control
- · Patio Panel
- Wall mounting brackets and arm kits
- Patio Heater Faceplate



903000011 Faceplate Assembly

SE Infrared Patio Heater - Technical Specifications, Controls, and Accessories

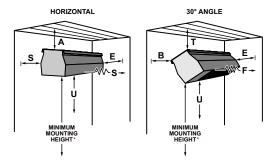


Dimensions and Specifications

MODEL N=NG/P=LP	INPUT BTU/HR	TOTAL WEIGHT	HEATER LENGTH	Product Part Number Definition
RSE1S35BP / N Black Stainless, Single Stage	35,000	39 lb.	44"	R =Rinnai
RSE1S35SP / N Natural Stainless Steel, Single	35.000	39 lb.	44"	SE=Model
Stage	,			1S=Single Stage
RSE1S50BP / N Black Stainless, Single Stage	50,000	44 lb.	44"	2S =Two Stage
RSE1S50SP / N Natural Stainless Steel, Single	50.000	44 lb.	44"	35/50 =Max Btu Input
Stage	00,000			B =Black
RSE2S50BN Black Stainless, Two Stage	50,000/ 36,500	44 lb.	44"	S=Stainless
RSE2S50SN	latural Stainless Steel, 50,000/ 36,500 44 lb.		N=Natural Gas	
Natural Stainless Steel, Two Stage		44 lb.	44"	P =Propane

^{*} For multiple heater installations: 40VA for the first heater and 20VA for each additional heater

Please ensure you locate the most recent instruction manual for accurate and up to date information.



Clearance to Combustibles

				HORIZONTAL		30° ANGLE		
МС	DDEL	E ENDS	U UNDER	A ABOVE	S SIDES	T ABOVE	B BACK	F FRONT
RSE1S35	OUTDOOR	14"	-	13"	14"	17"	9"	60"
RSE1S35	INDOOR	14"	45"	18"	18"	20"	11"	60"
RSE1S50/ RSE2S50	OUTDOOR	14"	-	16"	19"	20"	8"	62"
RSE1S50/ RSE2S50	INDOOR	14"	60"	21"	23"	25"	10"	62"

Note: For mounting angles between horizontal and 30°, use the higher applicable clearance.

Mounting Height Above Floor/Deck

MODEL	1S 35	1850 / 2850		
Minimum Mounting Height*	8'-0"	9'-0"		
Suggested Height for Comfort	9'-0"	10'-0"		

 $^{^{\}star\star}$ Mounting heights are suggested and are subject to site conditions and the separation distance between heater and closest subject. If in doubt contact your Rinnai distributor.

SE Infrared Series is design certified for outdoor use in accordance with current ANSI standards. Rinnai warrants that the heater will operate as certified in wind conditions up to 10 mph. Please note that adverse wind condition will reduce the effectiveness of the heater.

Optional Accessories

Remote Control (Single Stage Only)

FULL CONTROL RIGHT AT YOUR FINGERTIPS



903000032 Remote Control Keypad Transmitter



Receiver Kit



4-Button Remote Hand set

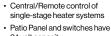
- · Includes wires and instructions
- · Receiver and handset are required
- Control up to 4 individual heaters or up to 4 zones with multiple heaters
- · Wireless remote control keypad transmitter is optional
- Weather resistant: outdoor or indoor installation
- No more misplaced handsets

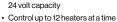
Hand set is required for master programming

Note: Remote Control and Patio Panel are not compatible with electric heater series or Parasol series

Patio Panel (Single Stage Only)

IMMEDIATE COMFORT WITH THE FLICK OF A SWITCH






- · For best comfort control, assign one heater to each Patio Panel switch
- · Easy to use and configure

Models Available:

903000001 (Up to 4 heaters) 903000002 (Up to 8 heaters) 903000003 (Up to 12 heaters) 24 Volt transformer not included



ш

903000006



903000008

2-Stage Control Switches

DUAL HEAT SETTINGS FOR CONTROLLED COMFORT

- · Low-High Stage Control Illuminated Switches
- · Brushed stainless steel plate cover
- · Standard electrical box to suit is supplied
- · 24Vac capacity (install system transformer prior to switches)
- · Each switch controls from 1 to 4 heaters in a zone

Compatible only with 2-Stage heater models

DESCRIPTION 316 Stainless Steel **Painted Black** Ceiling Mount Bracket 903000009 903000023 Wall Mount Bracket Kit 903000022 Post Mounting Kit 903000026 903000027 Pole Mounting Arm Kit 903000028 903000029 RSE Faceplate Assembly Kit 903000011 903000010 Black Flexible Gas Connector 903000012

MOUNTING ACCESSORIES



Ceiling Mount Bracket 903000009 Stainless



Wall Mount Bracket 903000022 Black 903000023 Stainless



Post Mounting Kit 903000026 Black 903000027 Stainless



Pole Mounting Arm Kit 903000028 Black 903000029 Stainless

Rinnai America Corporation

Rinnai 103 International Drive | 1 Gaordinos C... 1-800-621-9419 | rinnai.us | rinnai.ca 103 International Drive | Peachtree City, GA 30269

PROUD SPONSOR



^{**} All models have Voltage AC = 24 and Current Amps = 40"Information is intended only as a reference and should not be used when installing equipment.